# NOTICE OF PUBLIC MEETING

#### **AGENDA**

#### **CLARK COUNTY OPEB BOARD OF TRUSTEES**

# WEDNESDAY, MAY 25, 2016, 3:00 PM PINYON ROOM, GOVERNMENT CENTER, 6th FLOOR 500 SOUTH GRAND CENTRAL PARKWAY, LAS VEGAS, NEVADA

This meeting has been propin the following locations:	perly noticed and posted	Agenda Also Available At:					
CC Government Center 500 S. Grand Central Pkwy Las Vegas, NV (Principal Office)	Regional Justice Center 200 Lewis Ave, 1 <sup>st</sup> Fl. Las Vegas, NV	City of Las Vegas 400 E. Stewart Ave Las Vegas, NV	City of No. Las Vegas 2200 Civic Center Dr. No. Las Vegas, NV				
Third Street Building 309 S. Third St. Las Vegas, NV	Paradise Park Pool & Center 4775 McLeod Dr. Las Vegas, NV	City of Henderson 240 Water St. Henderson, NV	City of Boulder City 400 California Ave. Boulder City, NV				
Winchester Park & Center 3130 S. McLeod Dr Las Vegas, NV	Desert Breeze Park & Community Ctr. 8275 Spring Mtn. Rd Las Vegas, NV	City of Mesquite 10 E. Mesquite Blvd. Mesquite, NV	Clark County Regional Govt. Ctr. 101 Civic Way Laughlin, NV				

- Items on the agenda may be taken out of order.
- The OPEB Board of Trustees may combine two or more agenda items for consideration.
- The OPEB Board of Trustees may remove an item from the agenda or delay discussion relating to an item at any time.

The main agenda is available on Clark County's website, http://www.ClarkCountyNV.gov. For copies of agenda items and supporting backup materials, please contact Carrie Delatorre at (702) 455-3895.

#### **CALL TO ORDER**

#### **Comments by the General Public**

This is a period devoted to comments by the general public about items on this agenda. If you wish to speak to the OPEB Board of Trustees about items within its jurisdiction but not appearing on this agenda, you must wait until the "Comments by the General Public" period listed at the end of this agenda. Comments will be limited to three minutes. Speakers must clearly state their name (last name spelled for the record) and address. No action may be taken on a matter not listed on the posted agenda. If any member of the OPEB Board of Trustees wishes to extend the length of a presentation, this will be done by the Chair or the Board by majority vote.

- 1. Approval of Agenda. (For possible action)
- Approval of the minutes of the Clark County, Nevada OPEB Trustee meeting on April 11, 2016 (For possible action)
- 3. Receive a report on financial statements as of and for the nine months ending March 31, 2016. (For possible action)
- Discussion of the Quarterly Investment Report from FTN Financial Main Street Advisors. (For possible action)

- 5. Receive a report on the audit of the OPEB Trust (For possible action)
- 6. Trustee's/Staff announcements, requests for information, and topics for future agendas, Statements relating to items not on the agenda and any ideas and suggestions for greater efficiency, cost effectiveness and innovation in providing for the benefits of Clark County, Nevada OPEB Trust participants in accordance with the benefit plans. (No discussion on this item will take place among Trustees.)

#### **Comments by the General Public**

A period devoted to comments by the general public about matters relevant to the OPEB Board of Trustees' jurisdiction will be held. No action may be taken on a matter not listed on the posted agenda. Comments will be limited to three minutes. Speakers must clearly state their name (last name spelled for the record) and address. If any member of the OPEB Board of Trustees wishes to extend the length of a presentation, this will be done by the Chair or the Board by majority vote.

# **OPEB Board of Trustees**

CLARK COUNTY, NEVADA

Jessica Colvin Chair Laura Fitzpatrick Vice-Chair George Stevens Trustee

#### **CALL TO ORDER**

The public meeting of the Clark County OPEB Board of Trustees meeting was called to order by Jessica Colvin, Comptroller on Monday, April 11, 2016 at 3:00 P.M. in the Pinyon Room, Clark County Government Center, 6<sup>th</sup> floor, 500 South Grand Central Parkway, Las Vegas, Nevada. This public meeting was properly noticed and posted.

#### **ATTENDEES:**

Jessica Colvin, Chair
Laura Fitzpatrick, Vice Chair – phone in
Joseph Piurkowski, Department of Aviation – phone in
George Stevens, Trustee – phone in
Rick Phillips, FTN Financial, Chief Investment Officer
Drew Solomon, Clark County Treasurer's Office
Anna Danchik, Clark County, Manager of Accounting Services

There were no comments from the general public, as no public present.

- 1. Approval of Agenda (For possible action)
  - Motion made by Ms. Fitzpatrick to approve the Agenda for April 11, 2016, seconded by Mr. Piurkowski – motion passed unanimously.
- 2. Approval of the minutes of the Clark County, Nevada OPEB Trustee meeting from December 10, 2015 (For possible action)
  - A motion was made by Ms. Fitzpatrick to approve the minutes from the December 10,
     2015 meeting, seconded by Mr. Stevens motion passed unanimously.
- 3. Receive a report on financial statements as of and for the eight months ending February 29, 2016. (For possible action)
  - Ms. Colvin summarized the financial statements for eight months ending February 29, 2016.
  - Ms. Colvin updated the Board on the audit and advised that a final report for June 30, 2015 should be ready for presentation at the next meeting.

- 4. Discussion of the Quarterly Investment Report from FTN Financial Main Street Advisors. (For possible action)
  - Mr. Phillips summarized the Quarterly Investment Report dated December 31, 2015 and the Economic/Market update.
- 5. Trustee's/Staff announcements, requests for information, and topics for future agendas, Statements relating to items not on the agenda and any ideas and suggestions for greater efficiency, cost effectiveness and innovation in providing for the benefits of Clark County, Nevada OPEB Trust participants in accordance with the benefit plans. (No discussion on this item will take place among Trustees.
  - Ms. Colvin advised the Board that at the next meeting, a draft possibly final audit of the OPEB Trust will be available, as well as the FY17 budget.

# **Comments by the General Public**

There were no comments from the general public, as no public were present.

There being no further business, the meeting was adjourned at 3:18 P.M.

	Clark County			epartment of Aviation	Total		
Assets							
Cash and investments							
Cash	\$	76,245	\$	16,751	\$	92,996	
State of Nevada RBIF		55,751,790		12,248,651		68,000,441	
Clark County Investment Pool		12,999,629		2,856,014		15,855,643	
Total assets		68,827,664		15,121,416		83,949,080	
Liabilities							
Accrued expenses		2,017		443		2,460	
Net Assets Held in Trust for Other Postemployment Benefits	_\$	68,825,647	\$	15,120,973	\$	83,946,620	

	Clark County	Department of Aviation	Total	YTD Budget	Favorable (Unfavorable) Variance	
Additions						
Contributions						
Employer - Clark County	\$ -	\$ -	\$ -	\$ -	\$ -	
Employer - Department of Aviation					-	
Total contributions	<u> </u>	<u> </u>		<u> </u>	<u> </u>	
Investment income (loss)						
Interest	844,341	185,501	1,029,842	38,925	990,917	
Net increase (decrease) in fair value of						
investments	(80,348)	(17,653)	(98,001)		(98,001)	
Total investment income (loss)	763,993	167,848	931,841	38,925	892,916	
Less investment expense	(13,352)	(2,933)	(16,285)	(38,925)	22,640	
Net investment income (loss)	750,641	164,915	915,556		915,556	
Total additions	750,641	164,915	915,556		915,556	
Deductions						
Benefits	<del>-</del>	=	-	-	=	
Administrative expenses						
Actuarial valuations	-	-	-	-	-	
Accounting services	-	-	-	360	360	
Audit fees	-	-	-	11,250	11,250	
Continuing education	<del>-</del>	<del>-</del>	-	1,125	1,125	
Bank fees	<del>-</del>	<del>-</del>	-	750	750	
Trustee fees	131	29	160	360	200	
Other	341	75	416	3,750	3,334	
Total administrative expenses	472	104	576	17,595	17,019	
Change in plan net assets	750,169	164,811	914,980	(17,595)	932,575	
Net Assets Held in Trust for						
Other Postemployment Benefits	00.075.470	14.050.400	00 004 040	00 000 400	100.014	
Beginning of year	68,075,478	14,956,162	83,031,640	82,922,426	109,214	
End of year	\$ 68,825,647	\$ 15,120,973	\$ 83,946,620	\$ 82,904,831	\$ 1,041,789	



# Client Management Team

#### Rick Phillips

President & Chief Investment Officer 702-575-6666 rick.phillips@ftnmainstreet.com

#### Tonya Dazzio

Chief Operating & Compliance Officer 702-575-6592 tonya.dazzio@ftnmainstreet.com

# **Greg Balls**

Portfolio Manager & Analyst 702-575-6655 greg.balls@ftnmainstreet.com

#### Christine Wilson

Operations Analyst 702-575-6640 christine.wilson@ftnmainstreet.com

# **Quarterly Investment Report**

**Clark County OPEB Trust** 

March 2016



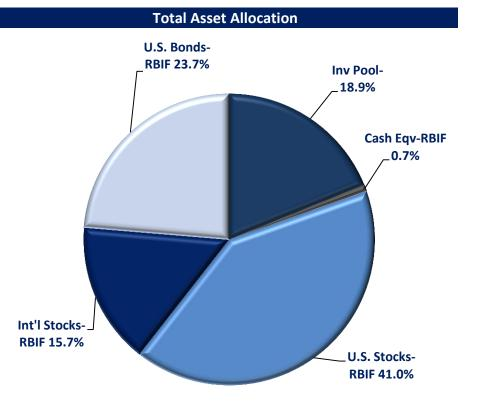
Sector	<b>Current Market Value</b>	Prior Qtr Market Value	Period Change
Clark County Inv Pool (Fixed Income)	15,836,406.78	29,129,458.05	(13,293,051.26)
Cash Equivalents - RBIF	603,619.59	1,458,868.53	(855,248.94)
U.S. Bonds -RBIF	19,847,443.65	14,811,980.22	5,035,463.43
U.S. Stocks - RBIF	34,376,764.69	26,524,522.88	7,852,241.81
International Stocks - RBIF	13,172,612.47	10,784,797.28	2,387,815.19
Total	83,836,847.18	82,709,626.96	1,127,220.23

Cost v	s Mar	ket \	/alue

Variance	728.710.15
Book Value	83,108,137.03
Market Value	83,836,847.18

Total Gain/Loss % 0.87% Since Inception

RBIF Allocations	Target	Range
U.S. Equity	49%	46.5%-54.0%
International Equity	21%	19.0%-23.5%
U.S. Bonds	30%	25%*
*Rebalance minimum		



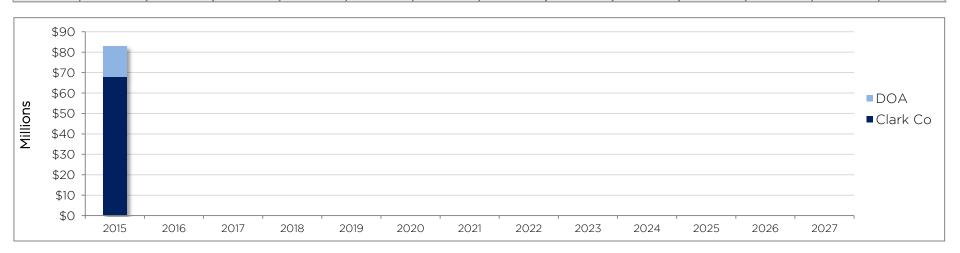
Note: First deposit into RBIF was 1/30/15



# **Current Fiscal Year Contributions**

Date	Clark County Contribution	DOA Contribution	Total Contribution
July-2016			
August-2016			
September-2016			
October-2016			
November-2016			
December-2016			
January-2017			
February-2017			
March-2017			
April-2017			
May-2017			
June-2017			
Total	0.00	0.00	0.00

	Fiscal Year Contributions - Millions												
2015	2016	2017	2018	2019	2020	2021	2022	2023	2024	2025	2026	2027	Total
82.9													82.9





#### **S&P 500 (Domestic Stocks)**

Quarterly Return: 1.35%

#### **Key Points**

- Jan: Worries about China's growth pushed stocks lower
- Feb: A dovish Fed helped stocks rebound
- Mar: Higher oil prices gave equities a boost

# **MSCI EAFE (International Stocks)**

**Quarterly Return:** (2.86%)

#### **Key Points**

- Jan: Worries about China's growth pushed stocks lower
- Feb: A stronger dollar elevated stocks
- Mar: Rebounding emerging markets lifted stocks

# **Barclays US Aggregate Bond Index (Domestic Fixed-Income)**

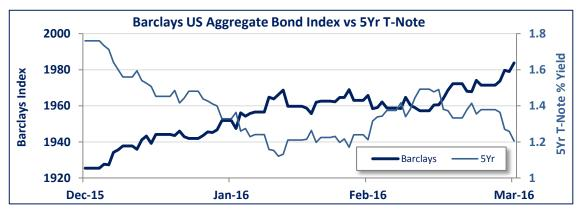
Quarterly Return: 3.03%

# **Key Points**

- Jan: Worries about China's growth pushed yields lower
- Feb: Bond yields dropped slightly on weaker economic data
- Mar: Fed's shift from 4 to 2 2016 hikes helped bonds

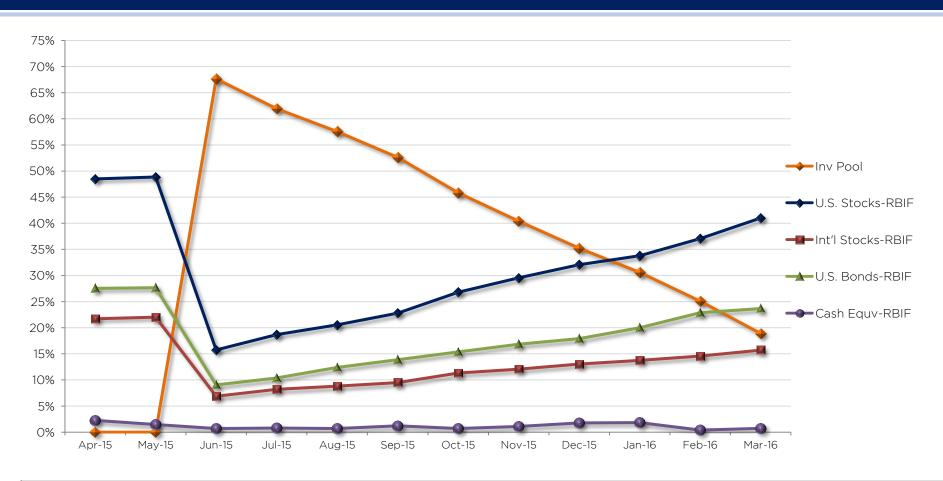






Source: Bloomberg, FTN Main Street





Sector	Apr-15	May-15	Jun-15	Jul-15	Aug-15	Sep-15	Oct-15	Nov-15	Dec-15	Jan-16	Feb-16	Mar-16
CC Inv Pool	0.0%	0.0%	67.6%	61.9%	57.6%	52.6%	45.8%	40.4%	35.2%	30.6%	25.1%	18.9%
U.S. Stocks - RBIF	48.5%	48.9%	15.7%	18.7%	20.5%	22.8%	26.8%	29.6%	32.1%	33.8%	37.1%	41.0%
U.S. Bonds - RBIF	27.5%	27.6%	9.1%	10.4%	12.4%	13.9%	15.4%	16.9%	17.9%	20.0%	22.9%	23.7%
Int'l Stocks - RBIF	21.7%	22.0%	6.9%	8.2%	8.8%	9.5%	11.3%	12.1%	13.0%	13.8%	14.6%	15.7%
Cash Equiv - RBIF	2.3%	1.5%	0.7%	0.8%	0.7%	1.2%	0.7%	1.1%	1.8%	1.8%	0.4%	0.7%
Total	100.0%	100.0%	100.0%	100.0%	100.0%	100.0%	100.0%	100.0%	100.0%	100.0%	100.0%	100.0%

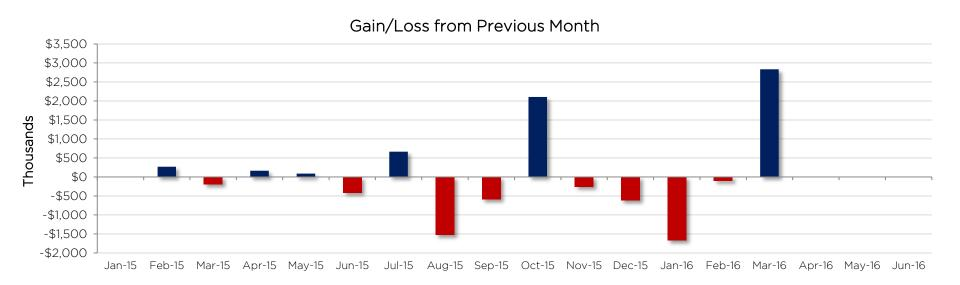




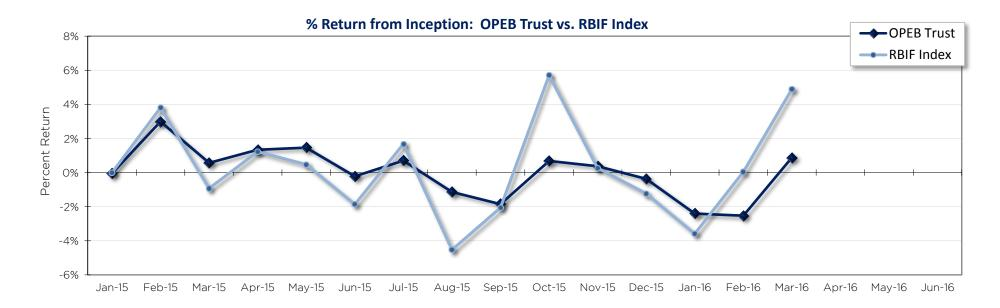
RBIF Sector	Apr-15	May-15	Jun-15	Jul-15	Aug-15	Sep-15	Oct-15	Nov-15	Dec-15	Jan-16	Feb-16	Mar-16
U.S. Stocks - RBIF	48.5%	48.9%	48.6%	49.1%	48.4%	48.1%	49.5%	49.6%	49.5%	48.7%	49.5%	50.6%
Int'l Stocks - RBIF	21.7%	22.0%	21.3%	21.5%	20.8%	20.1%	20.9%	20.3%	20.1%	19.8%	19.4%	19.4%
U.S. Bonds - RBIF	27.5%	27.6%	28.0%	27.3%	29.2%	29.3%	28.4%	28.3%	27.6%	28.8%	30.5%	29.2%
Cash Equiv - RBIF	2.3%	1.5%	2.1%	2.1%	1.6%	2.5%	1.3%	1.8%	2.7%	2.7%	0.5%	0.9%
Total	100.0%	100.0%	100.0%	100.0%	100.0%	100.0%	100.0%	100.0%	100.0%	100.0%	100.0%	100.0%

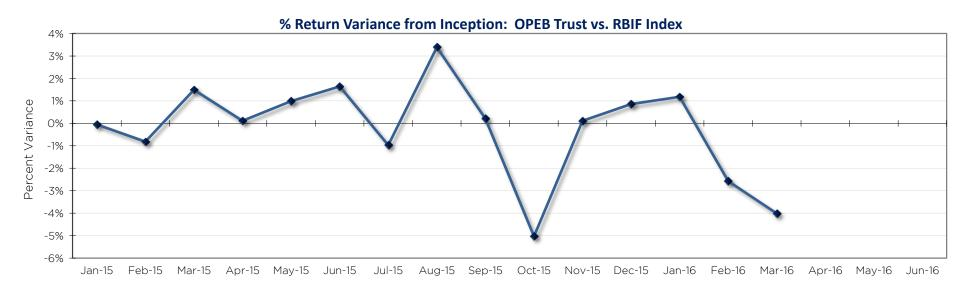




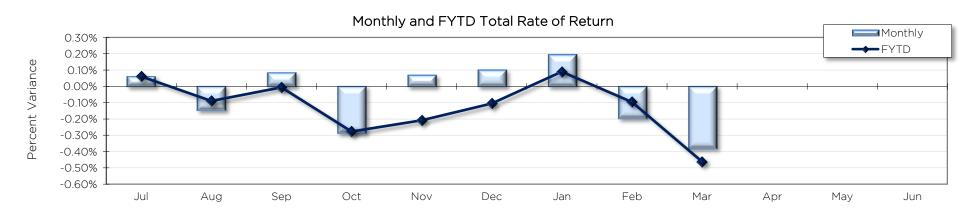




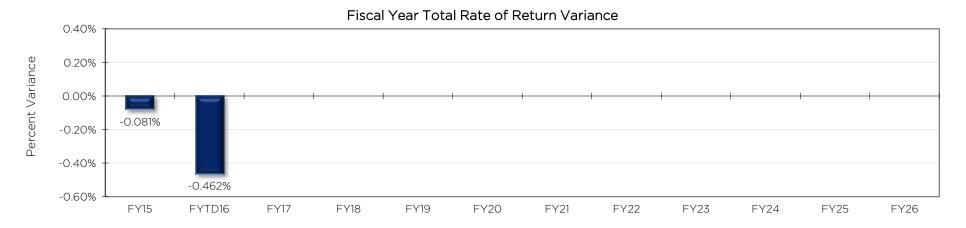








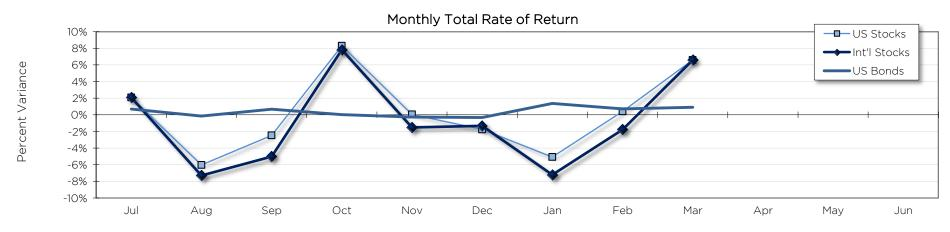
	Jul	Aug	Sep	Oct	Nov	Dec	Jan	Feb	Mar	Apr	May	Jun
RBIF Portfolio	1.733%	-4.672%	-1.976%	5.431%	-0.303%	-1.134%	-3.395%	-0.153%	4.515%			
RBIF Benchmark	1.672%	-4.527%	-2.060%	5.716%	-0.372%	-1.234%	-3.589%	0.042%	4.893%			
Monthly Variance	0.061%	-0.145%	0.084%	-0.285%	0.068%	0.100%	0.194%	-0.195%	-0.379%			
FTYD Variance	0.061%	-0.089%	-0.006%	-0.277%	-0.208%	-0.105%	0.090%	-0.096%	-0.462%			



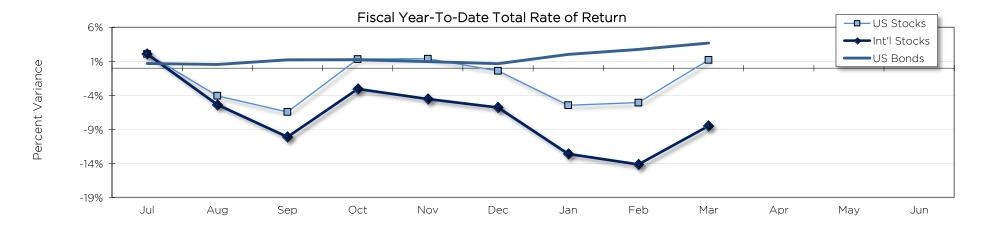
	FY15	FYTD16	FY17	FY18	FY19	FY20	FY21	FY22	FY23	FY24	FY25	FY26
RBIF Portfolio	2.563%	-0.408%										
Benchmark	2.643%	0.054%										
Yearly Variance	-0.081%	-0.462%										

Benchmark: 49% S&P 500, 30% Barclays Aggregate Bond, 21% MSCI EAFE -- RBIF Returns are net of fees FY 2015 Started for the month ending February 2015



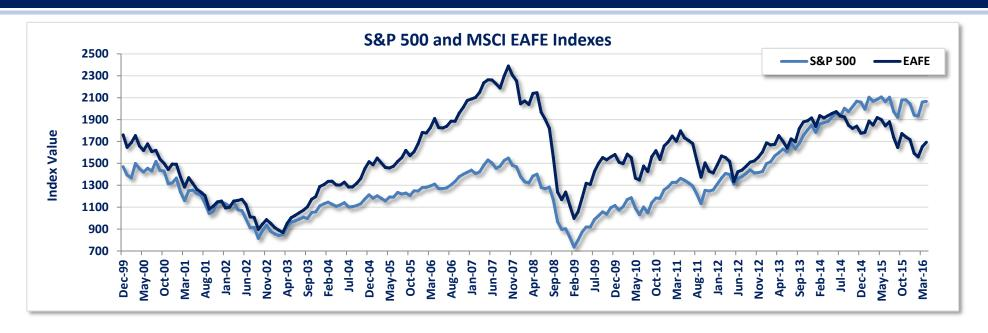


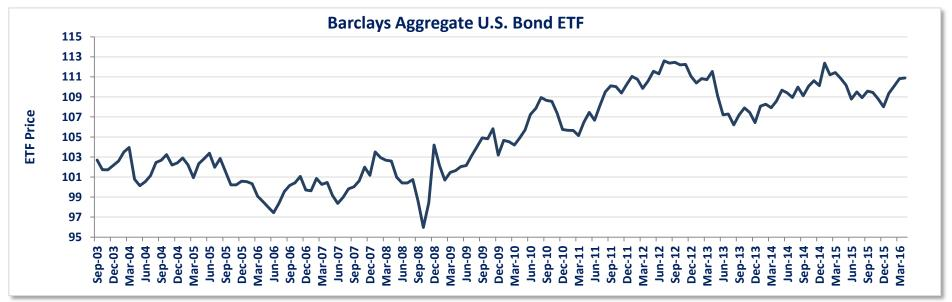
	Jul	Aug	Sep	Oct	Nov	Dec	Jan	Feb	Mar	Apr	May	Jun
U.S. Stocks	2.094%	-6.024%	-2.472%	8.298%	0.051%	-1.753%	-5.074%	0.413%	6.599%			
Int'l Stocks	2.083%	-7.296%	-5.007%	7.834%	-1.510%	-1.323%	-7.216%	-1.779%	6.594%			
U.S. Bonds	0.695%	-0.144%	0.676%	0.017%	-0.264%	-0.323%	1.376%	0.710%	0.917%			



	Jul	Aug	Sep	Oct	Nov	Dec	Jan	Feb	Mar	Apr	May	Jun
U.S. Stocks	2.094%	-4.056%	-6.428%	1.337%	1.388%	-0.389%	-5.443%	-5.053%	1.213%			
Int'l Stocks	2.083%	-5.365%	-10.103%	-3.061%	-4.524%	-5.788%	-12.586%	-14.141%	-8.479%			
U.S. Bonds	0.695%	0.550%	1.231%	1.248%	0.980%	0.654%	2.039%	2.763%	3.705%			







Data Souce: Bloomberg





**Report Source Data:** 

Checking Account: Bank of America RBIF: Bank of New York Mellon

Benchmark: Bloomberg

Clark County Investment Pool: FTN Main Street

**RBIF Information:** 

RBIF investments are overseen by Nevada PERS personnel

Investment object is to generate an 8% long-term return, exceeding CPI by 4.5%

Asset classes will be rebalanced according to range triggers shown on page 2

Rebalancing funding source/destination shall be those asset classes furthest away from their targets

**Glossary:** 

S&P 500: S&P index capturing large-cap U.S. based companies

MSCI EAFE: MSCI index capturing large and mid-cap equities across developed markets in EAFE (Europe, Australasia, and the Far East), excluding the U.S. and Canada

Barclays Aggregate Bond: Barclays index which tracks an index of U.S. investment-grade government (including mortgage-backed) and corporate bonds

ETF: Exchange traded fund, is a marketable security that tracks an index, such as the Barclays Aggregate Bond Index

Investment Pool: Short-term, high quality fixed income pool overseen by the Clark County Treasurer

Although this information has been obtained from sources which we believe to be reliable, we do not guarantee its accuracy, and it may be incomplete or condensed. This is for informational purposes only and is not intended as an offer or solicitation with respect to any particular security, investment strategy, or investment product. All herein listed securities are subject to availability and change in price. Past performance is not indicative of future results. Ratings on all securities are subject to change.

FTN Financial Group, FTN Financial Capital Markets, and FTN Financial Portfolio Advisors are divisions of First Tennessee Bank National Association (FTB). FTN Financial Securities Corp (FFSC), FTN Financial Main Street Advisors, LLC, and FTN Financial Capital Assets Corporation are wholly owned subsidiaries of FTB. FFSC is a member of FINRA and SIPC—http://www.sipc.org/. FTN Financial Group, through FTB or its affiliates, offers investment products and services. FTN Financial is not registered as a Municipal Advisor.

This message is intended only for the use of the individual or entity to which it is addressed and may contain information that is privileged, confidential and exempt from disclosure under applicable law. If the reader of this message is not the intended recipient, employee or agent responsible to deliver it to the intended recipient, you are hereby notified that reading, disseminating, distributing or copying this communication is strictly prohibited.